SachsenEnergie – our contribution to Germany's energy transition

05/05/2023 Dr. Axel Cunow



www.SachsenEnergie.de

DR. AXEL CUNOW

43 years old (1979) Grew up in Templin, Brandenburg Business Administration, Finance Married, one daughter (5), one son (2)





VATTENFALL



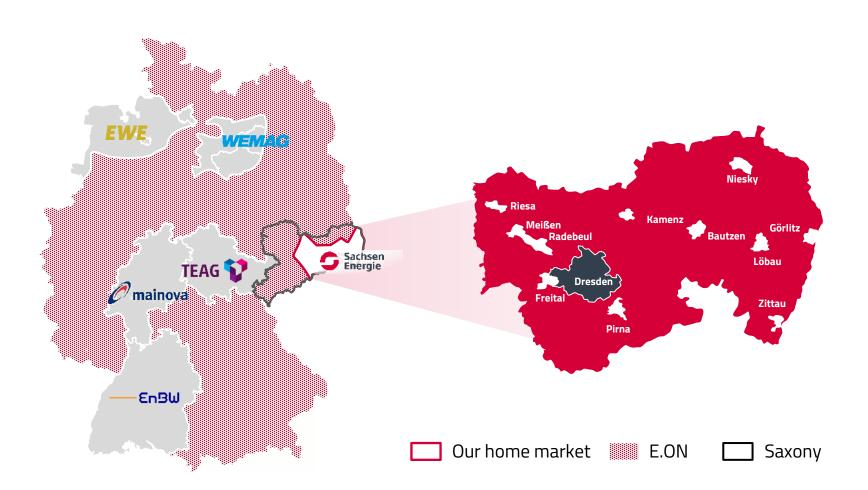


berlin

1 | ENERDAY 2023 | TU Dresden | SachsenEnergie AG | Dr. Axel Cunow | 05/05/2023

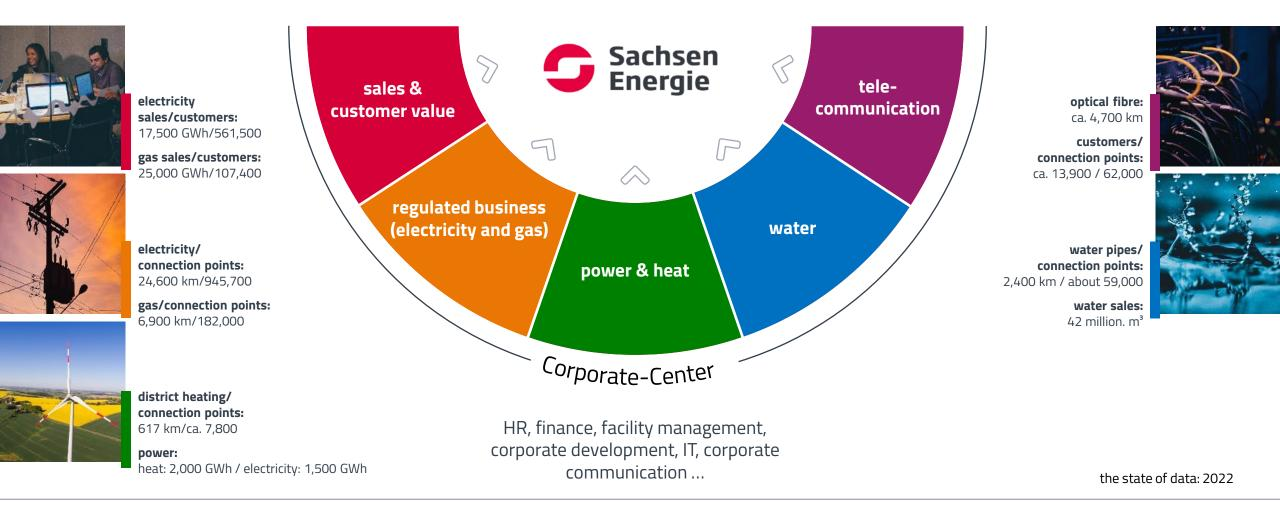


SachsenEnergie at a glance



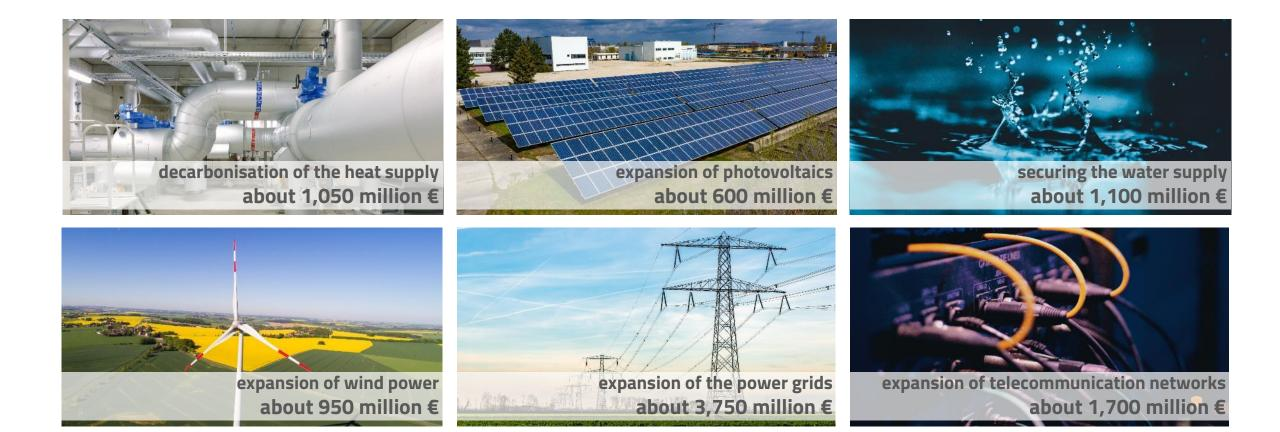


Strategic business segments of SachsenEnergie Group





SachsenEnergie plans to invests about 13 billion € till 2045*

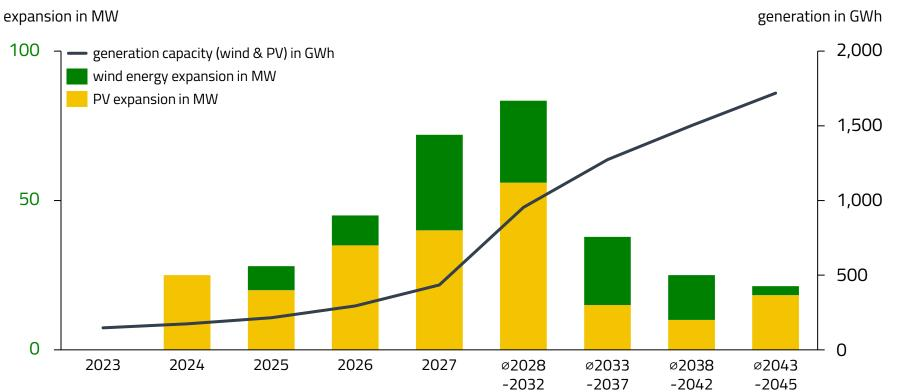






Wind and PV

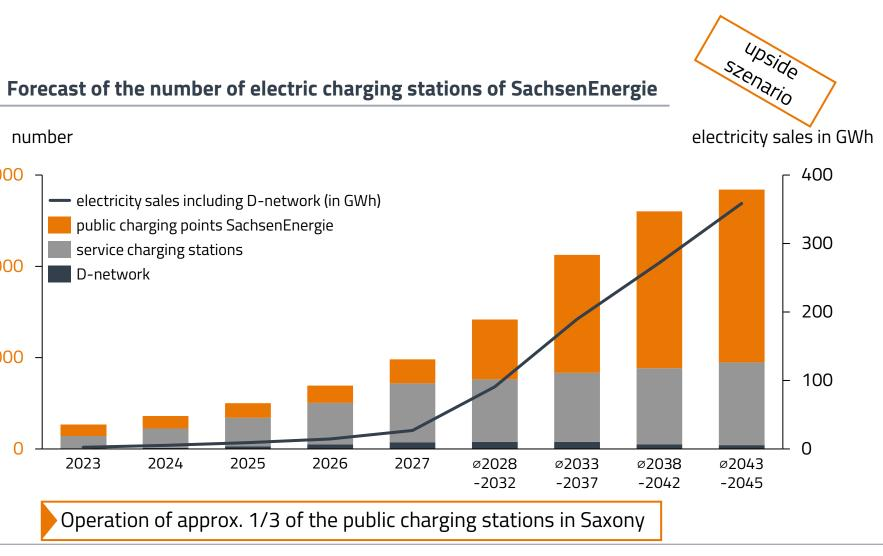
Capacity expansion and generation of wind and PV







E-Mobility charging stations





Electricity distribution grid

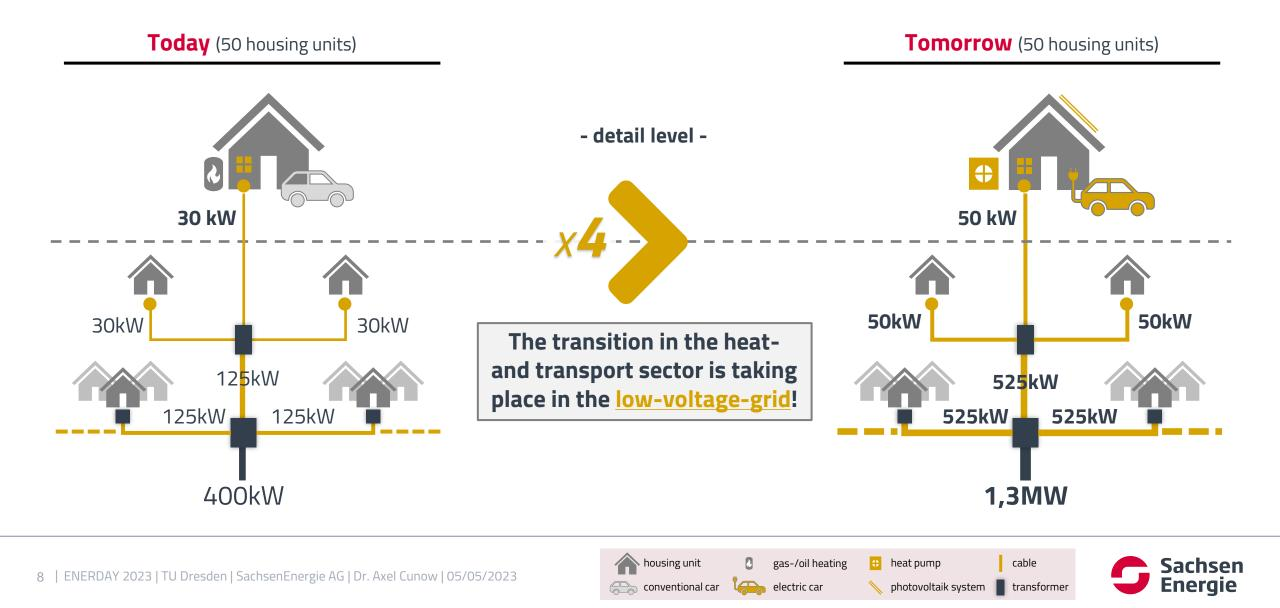
II Forecast of our grid expansion

	reinforcement, expansion and new construction of lines and number of substations	
high voltage	+1,200 km (current: 1,730 km)	+40 substations (current: 60)
medium voltage	+2,900 km (current: 7,853 km)	+2.600 local network
		stations
low voltage	+6,500 km (current: 14,987 km)	(current: 5.826)

The integration of renewable energies, heat pumps and e-mobility requires reinforcement of the distribution grid.



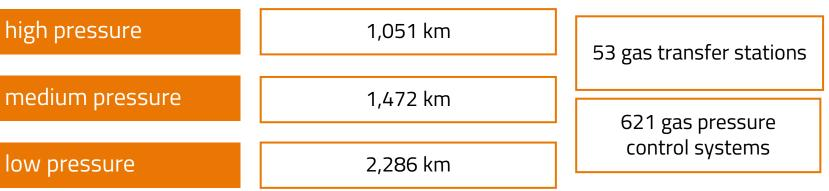
Grid expansion (medium and low voltage)





Natural gas distribution grid

II Overview of our natural gas distribution grid



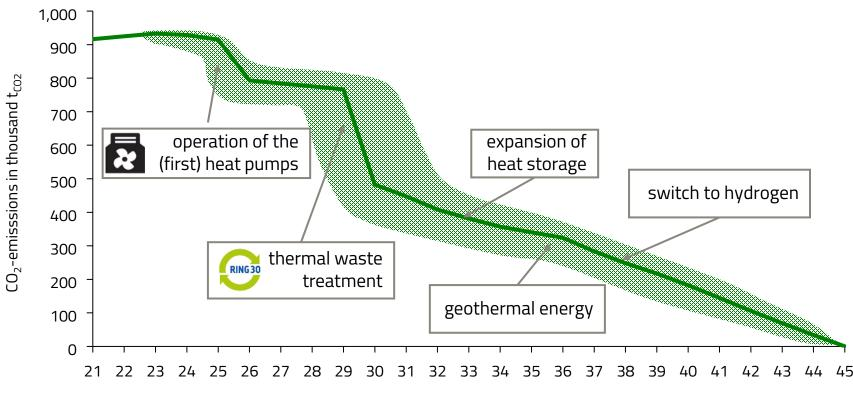
Only grid renewal and securing the ability to transform towards H2.





Decarbonisation of Dresden's district heat supply

CO₂-emissions by Dresden's district heat generation in thousand t_{co2}







High efficient energetic use of waste and sewage sludge to close regional material and energy cycles



	RING 30	
	120.000 t	quantities of processed fuel* p.a.
	15.000 t _{TS}	sewage sludge p.a.
()	44 GWh	p. a. green electricity for ~18 thousand households
<i>\\\\</i>	337 GWh	p. a. green heat for ~ 41 thousand households
Ð	140,000 t	p. a. CO ₂ -savings \triangleq effect of ~ 71 thousand PVA ^{**}
671	17%	decarbonisation of district heating
	29 million t km	reduction of waste transports in t km
T	40%	waste reduction potential through preprocessing
	* substitute fuel (especially from residual waste and bulky waste)	

* substitute fuel (especially from residual waste and bulky waste)
** private PV-system with 5 kWp and 1.000 full load hours

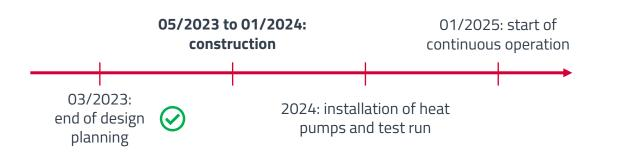


Waste heat utilisation of the TU data center



complete feed-in of the waste heat from the refrigeration circuit:

- use of waste heat from the TU local heating network
- temperature increase by using a heat pump (COP ~ 4)
- **Invest:** ~ 3.2 million €
- up to 24 GWh/a green heat (approx. 1.2% of the heat demand in Dresden)








Further decarbonisation investments #1



Capacity: ca. 350 MW_{el} Realization date: ~ 2040



Capacity: 40 MW_{th} Realization date: ~ 2035



Capacity: 80 MW_{th} Realization date: ~ 2035



Further decarbonisation investments #2



Capacity: 40 MW_{th} Realization date: ~ 2025



Capacity: 15 MW_{th} Realization date: ~ 2027



Capacity: 1,750 MWh_{th} Realization date: ~ 2030



Price increases compared to pre Ukraine war





The Ukraine war at the same time increases and decreases the speed of the energy transformation

Key-Take-Aways



- Transformation is taking place in parallel in the electricity, heat, and transport sector as well as in fibre optics and water supply
- High investments enable growth, but are taking energy suppliers to their limits



Special effort is needed for our district heat system which stands for 90% of SachsenEnergie's CO₂-emissions. However, also investments in grids and E-Mobility are essential enablers for others to reduce their carbon footprint



Political support for the energy transition increased with the energy crisis



However, prices increased and availability of resources decreased with the energy crisis



Thank you for your attention!

www.SachsenEnergie.de

